Guy Norman Chair Washington

KC Golden Washington

Jim Yost Idaho

Jeffery C. Allen



Doug Grob Vice Chair Montana

Mike Milburn Montana

Ginny Burdick Oregon

Louie Pitt, Jr. Oregon

July 6, 2022

MEMORANDUM

TO: Council Members

FROM: Kevin Smit, Senior Energy Efficiency Analyst

SUBJECT: Bonneville Low-Income Energy Efficiency Program

BACKGROUND:

Presenter: Amy Burke, BPA

Summary: BPA staff will present on the BPA's low-income energy efficiency program.

This program works with regional utilities, state agencies, community action agencies, and tribes to improve access to energy efficiency for all income-qualified homes and residents. The BPA low-income program provides \$6 million in funding to weatherize homes, improve heating, ventilation, and air conditioning as well as water-heating systems, and install efficient lighting and appliances. This program targets serving tribal communities and low-income end users within BPA's service territory.

Relevance: An important component of the 2021 Plan's Conservation Program is to

weatherize all homes that are currently lacking. Many of these homes are owned or occupied by people that are low-income and/or have tribal

affiliation. BPA's program is designed to target these homes.

More Info: https://www.bpa.gov/-/media/Aep/energy-efficiency/low-income-energy-

efficiency/low-income-summary.pdf



BPA Residential Low-Income Energy Efficiency Programs

Amy Burke, Low-Income & Weatherization Program Manager





For more than three decades, BPA, public utilities, Community Action Agencies, tribes and states have worked to improve equitable access to energy efficiency for all Northwest residents.

~ BPA's Low-Income Energy Efficiency New Opportunities Guide



Picture courtesy of the Coeur d'Alene Tribe



BPA Tribal & Low-Income Energy Efficiency

Mission: Public interest funding aimed at providing equitable access to energy efficiency across the Pacific Northwest at low or no cost to qualifying residents.

Energy Burden

The Pacific Northwest Regional Energy Burden for Median to Low-Income Earners is **6.8%** compared to 2.3% for median earners.



What Is the Benefit?

Making energy efficiency upgrades can:

- ✓ Reduce energy bills and energy burden
- ✓ Fix health and safety issues
- ✓ Reduce home fires
- ✓ Improve indoor air quality
- ✓ Reduce environmental related illnesses
- ✓ Help residents stay in their home
- ✓ Make homes more comfortable and livable for future generations
- ✓ And more...



Picture courtesy of the Lower Elwha S'KallamTribe

One Mission, Two Programs

Utility Low-Income EEI

Residential energy efficiency deemed measures implemented through utility programs using ratepayer funding. Some utilities work with local tribes.

State & Tribal Grants

Separate budget and implementation process, established with state agencies and regional tribal partners to fund qualifying residential energy efficiency projects.











Clark Public





So Many Players...





CLEAN AIR. SAFE HOMES.





Northwest Public **Utilities**

Opportunities Inc.

HELPING PEOPLE, CHANGING LIVES.

State THEO TRIBES Agencies

BENTON
























ᄄᄳᆙᅜ

SKOKOMISH

SqWuqWu'b3sh "People of the River"















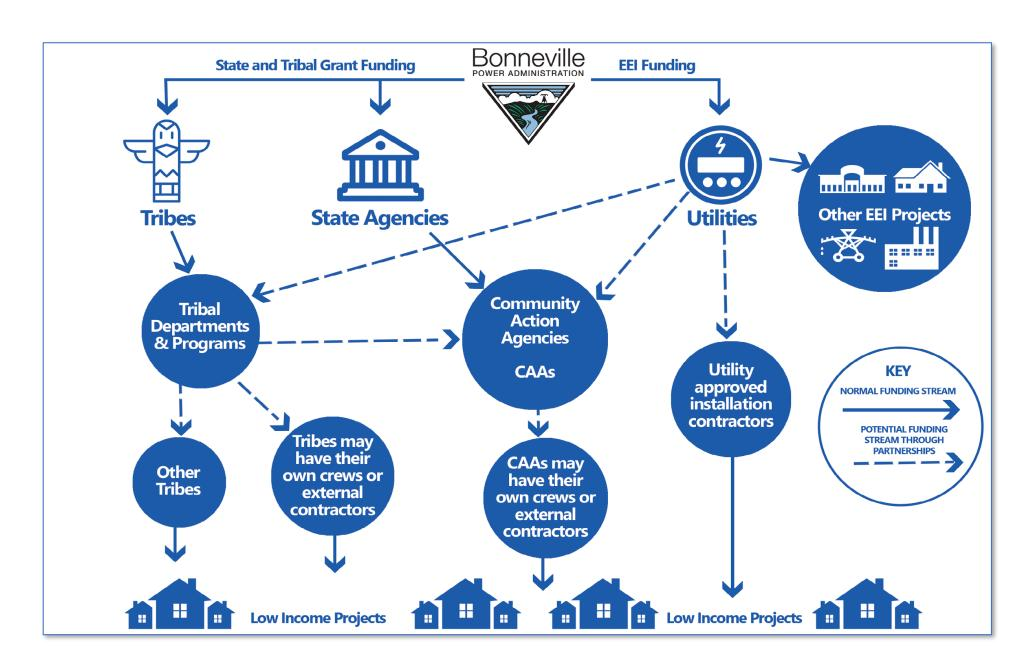
BPA Energy Efficiency Low-Income New Opportunities Guide

Public reference guide for all things BPA Low-Income:

<u>Low Income Energy Efficiency - Bonneville Power Administration</u> (bpa.gov)

- Advice on building relationships and working with Community Action Agencies (CAA)
- CAA and utility contact information
- Example tribal and utility case studies and agreements
- List of federally recognized tribes in BPA's service territory
- Summary Document
- In English and Spanish





Low-Income Program Timeline

DOE WAP

Dept. of Energy Weatherization Assistance Program Established **Grant**

Program Established

Aligned closely with DOE WAP

Low-Income Workgroup

BPA Established following the Post-2011 Review

1976

1983 & 1986

1995

1999

2014

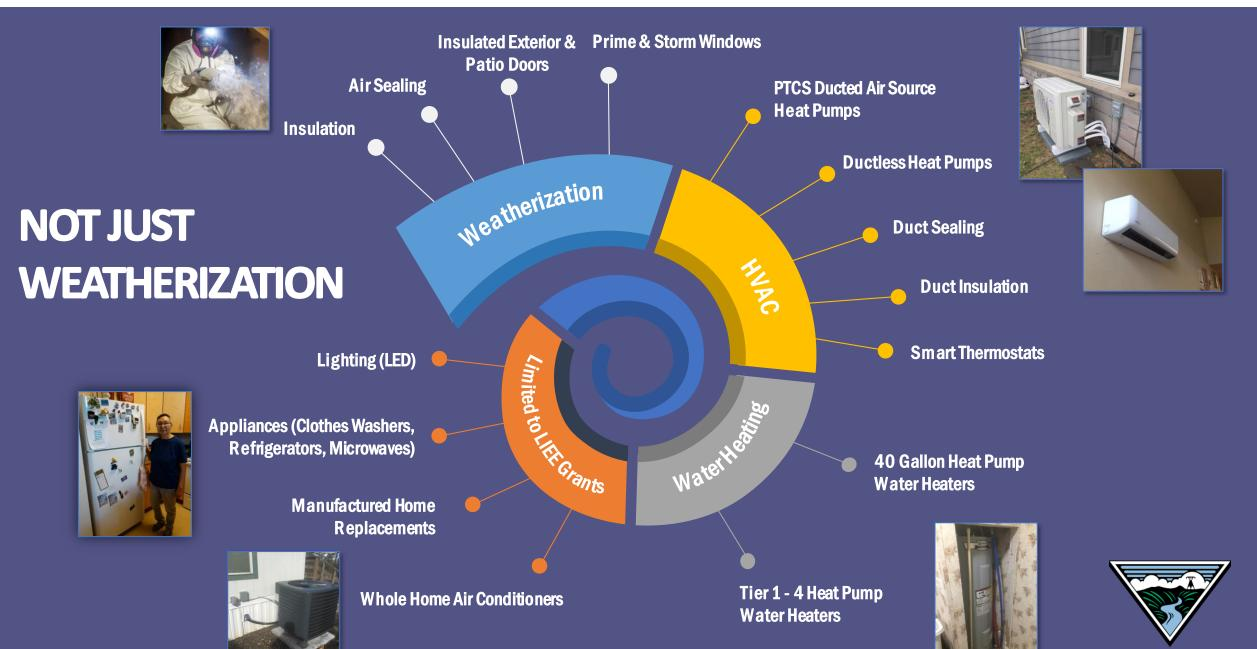
Current

Power Plans

Called on BPA to ensure Weatherization completed in residential low-income and rental housing **Tribal Set-Aside Funds Established**

Successful Program

Robust program providing essential support to low-income and tribal communities





Most measures paid dollar-for-dollar

Costs of most low-income energyefficiency measures reimbursed dollar-for-dollar. Some have payment cost caps up to a certain amount.





Related Repair Costs

Additional coverage for health & safety repair costs.

Key focus area in both utility and grant program implementation.



BPA Utility Low-Income Programs





Between 2016 to July 2022:



PARTNERSHIP

53 utilities have claimed low-income measures.



EE SAVINGS

About 3 aMW have been saved in low-income homes.



HVAC & WATER

HEATING

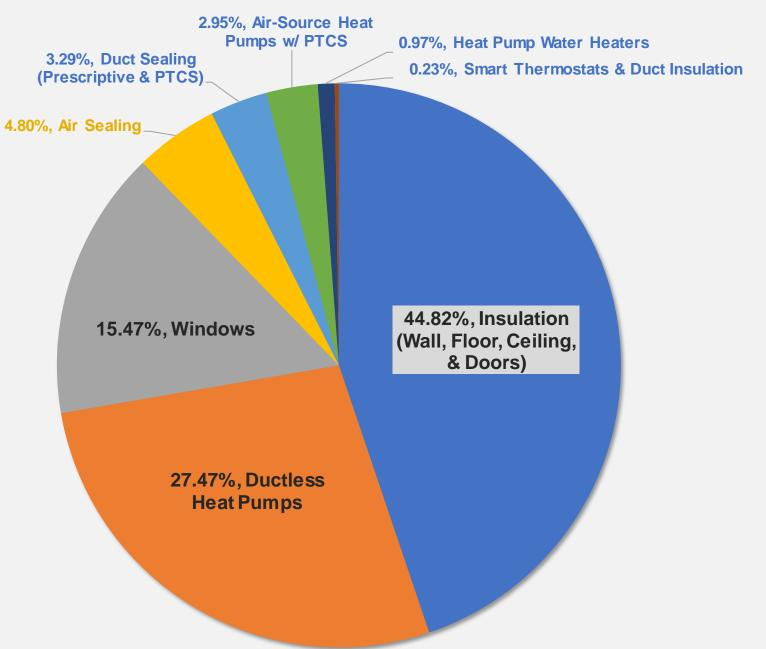
About 5,330 projects
have been
completed updating
heating, cooling,
duct, and water
heating systems.



WEATHERIZATION

Around 4,900,000 square feet of windows replaced, homes insulated and air sealed, and ducts insulated.

POPULARITY OF UTILITY LIEE MEASURES: 2016 – JULY 2022



Where to Find More Utility LIEE Information

- BPA's Energy Efficiency Implementation Manual lists all available low-income measures in section 11.11
- Find incentive payment amounts, examples of qualifying repair costs, and measure implementation requirements.
- Low-Income New Opportunities Guide
- Interested utilities should contact their BPA Energy Efficiency Representative.



BPA Low-Income Energy Efficiency Grants





STATE GRANTS

FY 2022 Budget: \$5,404,500

Budgets align with BPA's rate period.

State grants established with:

Washington
Oregon
Montana
Idaho



TRIBAL GRANTS

FY 2022 Budget Available: \$600,500

Awarded as needed as funding is available.

Consistent outreach throughout the year to regional tribes to identify qualifying projects and funding needs.

BPA Grant manager works closely with BPA Tribal Affairs Liaisons.



PARTNERSHIP





4 state agencies, 26 tribes, and many **Community Action** Agencies have participated since 2009.

Supports governmentto-government partnership.

EE PROJECTS

Nearly 14,500 projects completed with State Grant funding since 2016.



INVESTMENT

Additional funding to support training needs, travel, health and safety repairs, and administrative and tribal indirect costs.



FLEXIBLE IMPLEMENTATION

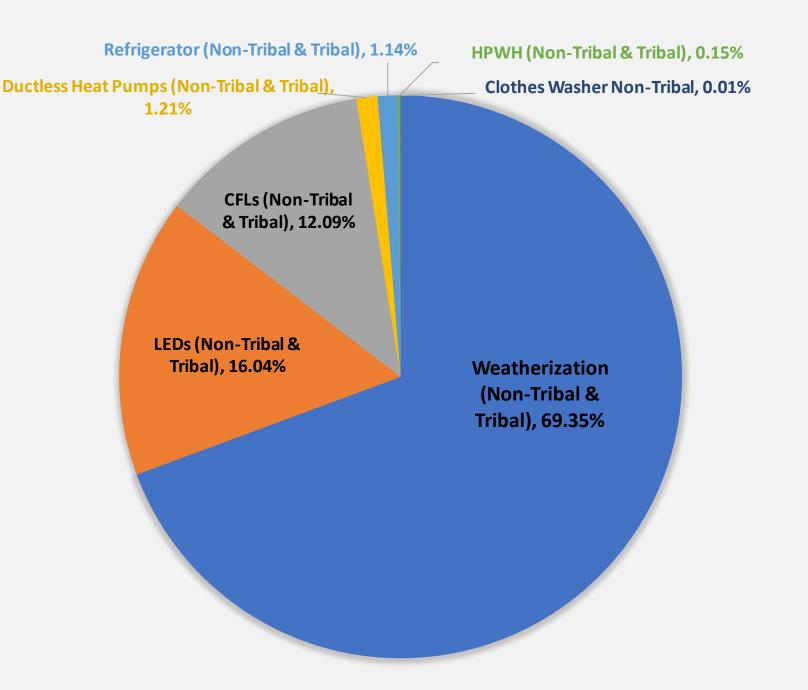
Iterative discussions with states and tribes to support their implementation. Hands-on support

always available.

Grant recipients can fund two kinds of residential energy efficiency measures:

- 1) Deemed measures that do not require a pre and post DOE-Certified home audit, or
- Measures identified through a DOE-Certified "Savingsto-Investment Ratio" (SIR) audit process and calculation.

POPULARITY OF STATE GRANT LIEE MEASURES: 2016 – JULY 2022



Tribal Grants

Some regional tribes who have established grants with us in the past (not comprehensive):

Coeur D'Alene Tribe

- Nez Perce
- Lower Elwha S'Klallam Tribe Confederated Tribes of the
 - Colville Reservation
- Confederated Tribes and Bands of the Yakama Nation • Cowlitz Indian Tribe
- Kalispel Tribe of Indians
- Makah Indian Tribe
- Skokomish Tribal Nation
- Kootenai Tribe of Idaho

Tulalip Tribes

and more



General Challenges Implementing Low-Income



Challenges to Overcome in Implementation

- Income qualification requirements
- Limited contractor capacity in some areas, resulting in long waitlists for project completion
- Rising equipment costs
- Long wait times for order fulfillment due to supply chain issues
- Making the case to renters/landlords for energy efficiency
- Tribal housing departments and authorities inundated with requests
- Lingering ongoing issues with Covid-19 Pandemic



Income Qualification Guidelines

Match any existing federal, state or tribal program guidelines, including **but not limited to**:

- LIHEAP
- HUD
- HHS (Health & Human Services)
- NAHASDA
- TANF
- SSI
- DOE (Department of Energy)
- And many more...

Income qualifications follow the U.S. Department of Energy WAP definition of 200% of the federal poverty-income level based on household size.

2022 POVERTY GUIDELINES FOR THE 48 CONTIGUOUS STATES AND THE DISTRICT OF COLUMBIA

Persons in family/household	Poverty guideline	200% of the Federal Poverty Guideline
1	\$13,590	\$27,180
2	\$18,310	\$36,620
3	\$23,030	\$46,060
4	\$27,750	\$55,500
5	\$32,470	\$64,940
6	\$37,190	\$74,380
7	\$41,910	\$83,820
8	\$46,630	\$93,260

Tribes have flexibility in setting their own income qualification guidelines.

Questions?

For further quesitons, utilities can reach out to their Energy Efficiency Representative or contact Amy Burke at aaburke@bpa.gov or call **503.230.4364**.



Thank you so much!

